



CORTE MADERA, CA

MARKET PROFILE 2020

MAJOR RETAILERS Amazon 4-Star, Apple, Anthropologie, Banana Republic, Gap, Macy's, Microsoft, Nordstrom, Pottery Barn, RH Corte Madera, Tesla, Williams-Sonoma RESTAURANTS & ENTERTAINMENT Bazille by Nordstrom, Boca Pizzeria, Boudin SF, The Cheesecake Factory, Joe & The Juice, Nordstrom e-bar, Peet's Coffee, RH Rooftop Restaurant PROPERTY TYPE Open-air Specialty Center | TOTAL SQUARE FEET 501,000 | BUILT / RENOVATED 1985 / 2005 / 2020

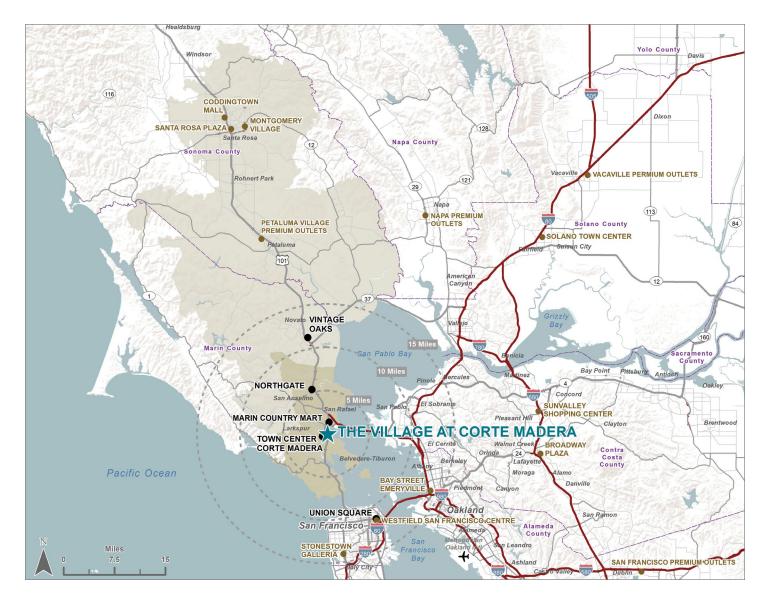
FOR MORE INFORMATION 415-924-8588 | Macerich.com



DEMOGRAPHIC SUMMARY

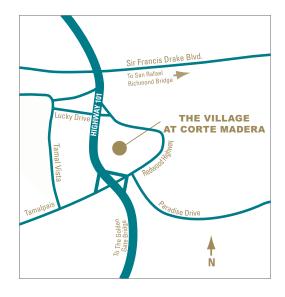
| POPULATION | PRIMARY TRADE AREA | | TOTAL TRADE AREA | | SAN FRANCISCO-OAKLAND- HAYWARD, CA [MSA] | |
|---------------------------------|--------------------|-------|------------------|-------|---|-------|
| 2019 Total Population | 175,137 | | 626,477 | | 4,679,805 | |
| 2024 Total Population | 178,418 | | 636,639 | | 4,868,302 | |
| 2019-2024 Population Growth | 1.9% | | 1.6% | | 4.0% | |
| HOUSEHOLDS | | | | | | |
| 2019 Total Households | 72,859 | | 243,623 | | 1,744,130 | |
| 2024 Total Households | 73,928 | | 246,734 | | 1,810,356 | |
| 2019-2024 Household Growth | 1.5% | | 1.3% | | 3.8% | |
| INCOME | | | | | | |
| Average Household Income | \$178,810 | | \$131,755 | | \$147,168 | |
| Median Household Income | \$122,609 | | \$91,895 | | \$105,595 | |
| Per Capita Income | \$74,415 | | \$51,309 | | \$54,955 | |
| HOUSEHOLD INCOME RANGES | | | | | | |
| \$50,000 + | 57,764 | 79.3% | 179,575 | 73.7% | 1,318,530 | 75.6% |
| \$75,000 + | 50,585 | 69.4% | 145,406 | 59.7% | 1,114,338 | 63.9% |
| \$100,000 + | 43,399 | 59.6% | 113,161 | 46.4% | 923,511 | 53.0% |
| \$150,000 + | 30,637 | 42.0% | 68,522 | 28.1% | 602,577 | 34.5% |
| AGE | | | | | | |
| Median Age | 47.0 | | 42.3 | | 39.5 | |
| EDUCATION / OCCUPATION | | | | | | |
| Bachelor's Degree Plus | 82,916 | 65.1% | 200,934 | 45.0% | 1,650,703 | 49.4% |
| White Collar | 70,388 | 77.1% | 214,386 | 65.5% | 1,737,208 | 69.5% |
| RACE / ETHNICITY | | | | | | |
| White | 139,040 | 79.4% | 469,738 | 75.0% | 2,248,796 | 48.1% |
| Black | 3,167 | 1.8% | 12,601 | 2.0% | 341,995 | 7.3% |
| American Indian | 991 | 0.6% | 6,184 | 1.0% | 24,583 | 0.5% |
| Asian | 11,519 | 6.6% | 35,297 | 5.6% | 1,274,522 | 27.2% |
| Pacific Islander | 343 | 0.2% | 1,856 | 0.3% | 33,599 | 0.7% |
| Other Race | 20,077 | 11.5% | 100,800 | 16.1% | 756,310 | 16.2% |
| Hispanic or Latino | 26,620 | 15.2% | 149,924 | 23.9% | 1,029,665 | 22.0% |
| Not Hispanic or Latino | 148,517 | 84.8% | 476,553 | 76.1% | 3,650,140 | 78.0% |
| EMPLOYMENT / DAYTIME POPULATION | 1 MILE | | 3 MILE | | 5 MILE | |
| Total Businesses | 807 | | 5,673 | | 10,160 | |
| Total Employees | 7,807 | | 46,822 | | 75,104 | |
| Daytime Population | 13,035 | | 88,434 | | 148,855 | |

TRADE AREA MAP



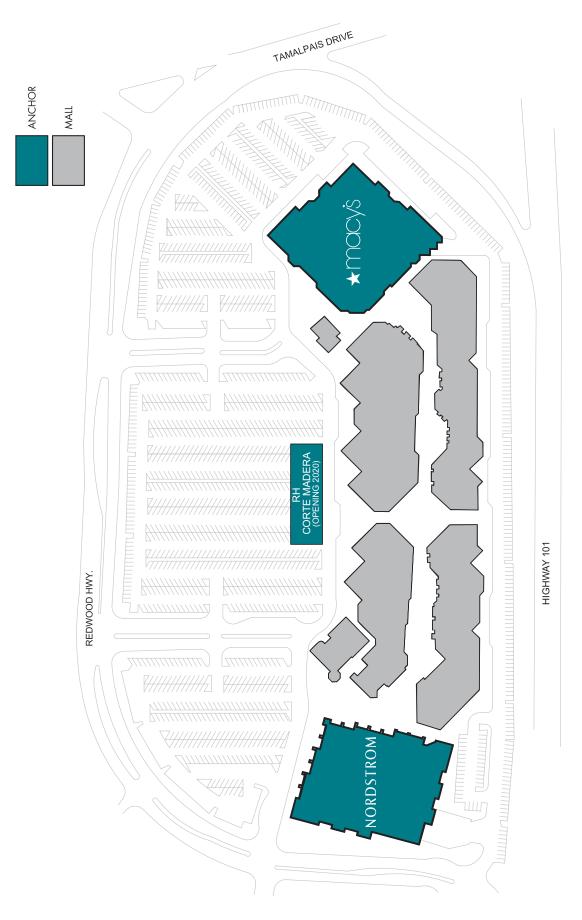
LEGEND

- ★ THE VILLAGE AT CORTE MADERA
- PRIMARY TRADE AREA
- SECONDARY TRADE AREA
- COMPETITIVE CENTERS
- OTHER CENTERS





SITE PLAN



MARKET FACT SHEET

MARIN COUNTY'S MEDIAN HOUSEHOLD INCOME REMAINS THE HIGHEST IN CALIFORNIA BY OVER \$54,000 AT APPROXIMATELY \$126,373 PER PERSON (U.S. CENSUS) SAN FRANCISCO INTERNATIONAL AIRPORT IS JUST 45 MINUTES AWAY, SERVING NEARLY

57 MILLION ANNUAL PASSENGERS

NEARBY OAKLAND IS THE BAY AREA'S 2ND LARGEST AIRPORT, WITH MORE THAN

13 MILLION ANNUAL PASSENGERS

DIRECTLY OFF HIGHWAY 101 WHICH IS TRAVELED BY AN AVERAGE 250,000 VEHICLES PER DAY

MARIN COUNTY NAMED AMONG THE BEST COUNTIES TO LIVE IN – THE ONLY CALIFORNIA COUNTY NAMED IN THE TOP 10 (24/7 WALL ST)

MARIN IS HOME TO 3 OF THE MOST VISITED NATIONAL PARKS: MUIR WOODS NATIONAL MONUMENT, GOLDEN GATE RECREATION AREA AND POINT REYES NATIONAL SEASHORE MEDIAN HOUSING PRICE IS OVER \$1.3 MILLION AMONG THE HIGHEST IN CALIFORNIA

LESS THAN 15 MINUTES FROM GOLDEN GATE BRIDGE

CITED AS THE HEALTHIEST COUNTY IN CA (ROBERT WOOD JOHNSON FOUNDATION)



VISITORS GENERATED OVER \$565 MILLION FOR MARIN COUNTY

2% UNEMPLOYMENT RATE IN MARIN COUNTY VS. STATE AVERAGE OF 3.9%

6 SCHOOLS HAVE THE CALIFORNIA GOLD RIBBON DESIGNATION

24% OF THE SCHOOLS

IN MARIN COUNTY ARE PRIVATE SCHOOLS WITH AVERAGE TUITION OF \$19,300 FOR ELEMENTARY SCHOOLS AND \$35,971 FOR HIGH SCHOOL

RANKED 8 OUT OF THE 10

TOP PERFORMING AMERICAN MALLS IN THE COUNTRY



OWNED

b

ç

CHE