



LUBBOCK, TX

MARKET PROFILE 2024

MAJOR RETAILERS Barnes & Noble, Dillard's Women's, Dillard's Men's, H&M, JCPenney
RESTAURANTS & ENTERTAINMENT Bubba's 33, Charleys Philly Steaks, Chick-fil-A, China Wok, Jamba,
Olive Garden, Premiere Cinemas & IMAX, Raising Cane's, Sakura Japan, The Cheesecake Factory, Uncle Julio's
FOOD COURT 8 units

PROPERTY TYPE Super-regional | TOTAL SQUARE FEET 1,243,000 | BUILT / RENOVATED 1972 / 1995 / 2016

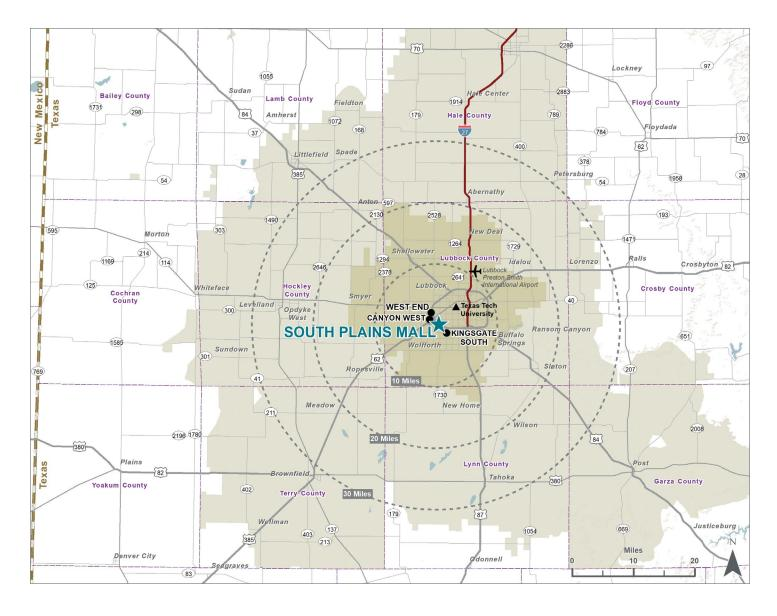
FOR MORE INFORMATION 806-792-4654 | Macerich.com



DEMOGRAPHIC SUMMARY

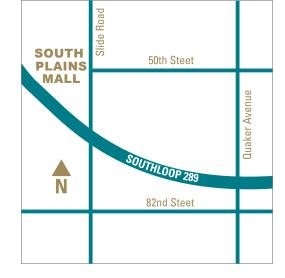
POPULATION	PRIMARY TRADE AREA		TOTAL TRADE AREA		LUBBOCK, TX [MSA]	
2023 Total Population	309,360		404,054		332,048	
2028 Total Population	317,835		411,324		340,707	
2023-2028 Population Growth	2.7%		1.8%		2.6%	
HOUSEHOLDS						
2023 Total Households	120,067		153,910		128,692	
2028 Total Households	124,782		158,493		133,562	
2023-2028 Household Growth	3.9%		3.0%		3.8%	
INCOME						
Average Household Income	\$91,057		\$87,170		\$90,560	
Median Household Income	\$60,197		\$58,192		\$59,659	
Per Capita Income	\$35,413		\$33,337		\$35,202	
HOUSEHOLD INCOME RANGES						
\$50,000 +	70,383	58.6%	87,935	57.1%	74,948	58.2%
\$75,000 +	49,712	41.4%	61,555	40.0%	52,795	41.0%
\$100,000 +	33,889	28.2%	41,145	26.7%	35,962	27.9%
\$150,000 +	16,844	14.0%	19,440	12.6%	17,813	13.8%
AGE						
Median Age	33.0		33.8		33.4	
EDUCATION / OCCUPATION						
Bachelor's Degree Plus	69,672	36.0%	81,359	31.8%	73,165	35.0%
White Collar	92,151	61.4%	111,875	59.3%	97,742	61.1%
RACE/ETHNICITY						
White	185,643	60.0%	240,973	59.6%	200,136	60.3%
Black/African American	29,294	9.5%	33,240	8.2%	30,011	9.0%
American Indian	3,275	1.1%	4,084	1.0%	3,431	1.0%
Asian	11,014	3.6%	11,369	2.8%	11,071	3.3%
Pacific Islander	247	0.1%	306	0.1%	259	0.1%
Other Race	79,887	25.8%	114,082	28.2%	87,140	26.2%
Hispanic or Latino	110,378	35.7%	162,150	40.1%	120,981	36.4%
Not Hispanic or Latino	198,982	64.3%	241,904	59.9%	211,067	63.6%
EMPLOYMENT / DAYTIME POPULATION	3 MILE		5 MILE		7 MILE	
Total Businesses	4,443		8,177		10,757	
Total Employees	49,608		95,772		132,327	
Daytime Population	101,671		221,369		277,767	

TRADE AREA MAP



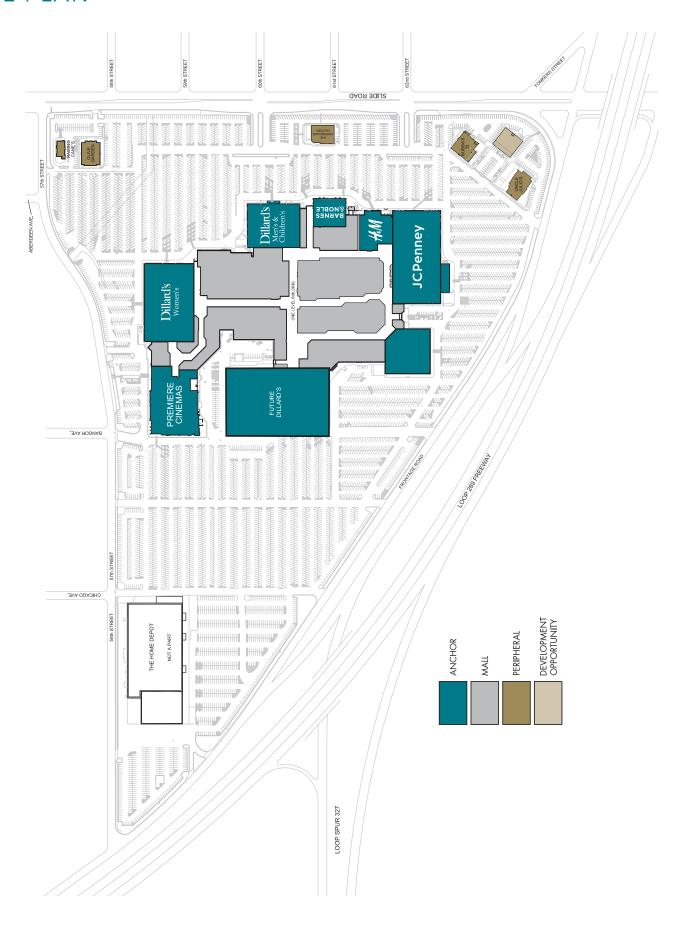
LEGEND

- * SOUTH PLAINS MALL
- PRIMARY TRADE AREA
- SECONDARY TRADE AREA
- COMPETITIVE CENTERS





SITE PLAN



MARKET FACT SHEET

KNOWN AS THE MEDICAL
HUB OF WEST TEXAS, TEXAS
TECH HEALTH SCIENCES
CENTER PROVIDES
HEALTHCARE SERVICES TO
131,000 SQUARE MILES
AND POPULATION OF
3.1 MILLION

LUBBOCK'S DRAW AREA ENCOMPASSES MORE THAN 40,000 SQUARE MILES AND 35 COUNTIES 3.7 MILLION
BALES OF COTTON,
30% OF THE U.S.
COTTON PRODUCTION
AND 4% OF THE WORLD'S,
IS PRODUCED IN LUBBOCK
AND SURROUNDING REGION

LUBBOCK RANKED #5 OF 20 FASTEST-GROWING MOST AFFORDABLE CITIES IN THE U.S.

(BUSINESS INSIDER, 2023)

NAPA OF TEXAS

90% OF TEXAS' WINE GRAPES GROWN IN THE LUBBOCK AREA

LUBBOCK IS HOME TO 6
AWARD-WINNING WINERIES

INCLUDING INTERNATIONALLY
RECOGNIZED LLANO ESTACADO
WINERY AND JAMES BEARD AWARD
SEMIFINALIST MCPHERSON CELLARS

\$3 BILLION IN ECONOMIC

IMPACT IS GENERATED BY TEXAS TECH UNIVERSITY LOCALLY AND \$16.4 BILLION STATEWIDE

TEXAS TECH IS PART OF THE BIG 12 ATHLETIC CONFERENCE, RED RAIDERS FOOTBALL GAMES AVERAGE 57,000 ATTENDANCE

TEXAS TECH UNIVERSITY

TOP RANKED PROGRAMS: AGRICULTURAL ECONOMICS AND BUSINESS, HOSPITALITY MANAGEMENT, FAMILY SCIENCES

DIVERSE STUDENT POPULATION: PRIMARY OUT-OF-STATE STUDENTS FROM NEW MEXICO, CALIFORNIA AND COLORADO AND INTERNATIONALLY FROM CHINA, INDIA AND BANGLADESH

MORE THAN 391K ALUMNI ACROSS THE WORLD, 70+ CHAPTERS IN 29 STATES AND 2 COUNTRIES WITH NOTABLE ALUMNI INCLUDING EDWARD WHITACRE JR., FORMER CHAIRMAN AND CEO OF GM AND AT&T, AND 3-TIME SUPER BOWL MVP PATRICK MAHOMES

COLLEGE AND UNIVERSITY

ENROLLMENT OF 56K+ STUDENTS TEXAS TECH UNIVERSITY (40,944), SOUTH PLAINS COLLEGE (9,179), LUBBOCK CHRISTIAN (1,770), WAYLAND BAPTIST (4,489)

3 SCHOOL DISTRICTS SERVING MORE THAN 43,000 STUDENTS

LUBBOCK'S ECONOMIC DEVELOPMENT ALLIANCE, VISIT LUBBOCK AND LUBBOCK SPORTS REPORTS AN ANNUAL ESTIMATE OF 6.8 MILLION VISITORS WITH AN ESTIMATED ECONOMIC IMPACT OF \$1 BILLION GENERATING MORE THAN 1.5M ROOM NIGHTS
(LUBBOCK ECONOMIC DEVELOPMENT, 2023)

LUBBOCK'S MEDIAN AGE IN THE LAST DECADE HAS INCREASED BY 2% COMPARED TO THE U.S. MEDIAN AGE CHANGE OF 4%

17,000 HEALTHCARE EMPLOYEES AND RELATED CONTRIBUTIONS PRODUCE \$735+ MILLION IMPACT TO THE AREA

YEARLY SALES

JAN	6.0%	MAY	7.3%	SEP	7.3%
FEB	7.1%	JUN	7.7%	OCT	7.3%
MAR	8.6%	JUL	8.5%	NOV	8.1%
APR	7.3%	AUG	9.3%	DEC	15.5%

SOUTH PLAINS MALL 8

MAJOR RETAILERS INCLUDE:

DILLARD'S MEN'S & CHILDREN DILLARD'S WOMEN'S JCPENNEY

PREMIERE CINEMAS

BUBBA'S 33 Η&M

THE CHEESECAKE FACTORY **BARNES & NOBLE**

AMERICAN EAGLE

RAISING CANES OLIVE GARDEN UNCLE JULIO'S

BUILD-A-BEAR

THE CHILDREN'S PLACE CHICK-FIL-A OAKLEY

PANDORA PINK

VICTORIA'S SECRET ZALES

MARSHA SHARP FWY

LOOP 289

SAM'S CLUB

CANYON WEST

THE HOME DEPOT

TEXAS ROADHOUSE MCDONALD'S

Dillards

Dillard's

JCPenney

Dillards

CRUNCH FITNESS

LOGAN'S ROADHOUSE

LA PALAPA

OLD NAVY ROSS

HOOK & REEL

Bubbas

SPUR 327

новву совву

WEST END