



LUBBOCK, TX

## MARKET PROFILE 2023

MAJOR RETAILERS Barnes & Noble, Dillard's Women's, Dillard's Men's, H&M, JCPenney
RESTAURANTS & ENTERTAINMENT Bubba's 33, Charleys Philly Steaks, Chick-fil-A, China Wok, Jamba,
Olive Garden, Premiere Cinemas & IMAX, Raising Cane's, Sakura Japan, The Cheesecake Factory, Uncle Julio's
FOOD COURT 8 units

PROPERTY TYPE Super-regional | TOTAL SQUARE FEET 1,136,000 | BUILT / RENOVATED 1972 / 1995 / 2016

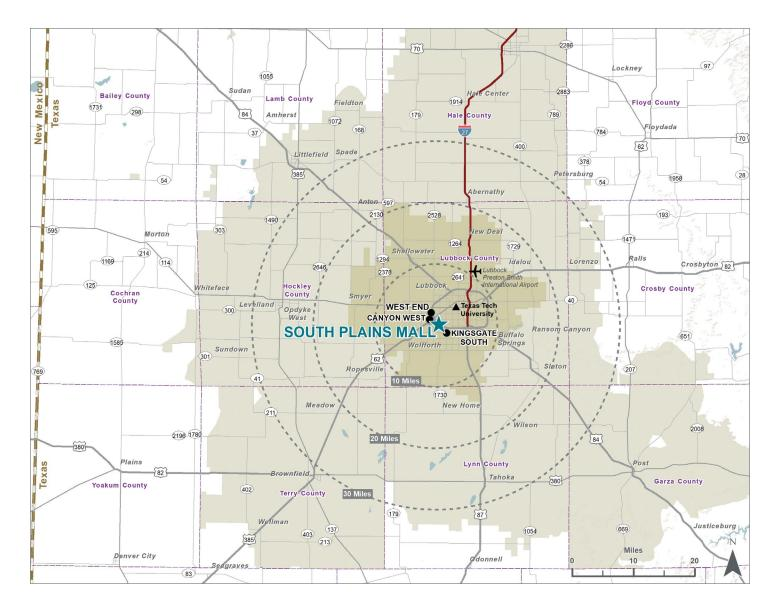
FOR MORE INFORMATION 806-792-4654 | Macerich.com



# **DEMOGRAPHIC SUMMARY**

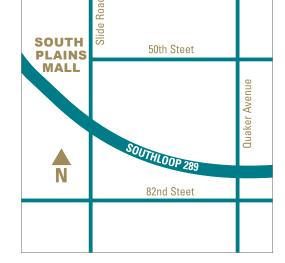
POPULATION	PRIMARY TRADE AREA		TOTAL TRADE AREA		LUBBOCK, TX [MSA]	
2022 Total Population	305,913		401,115		328,842	
2027 Total Population	316,094		410,938		339,883	
2022-2027 Population Growth	3.3%		2.4%		3.4%	
HOUSEHOLDS						
2022 Total Households	117,946		151,813		126,599	
2027 Total Households	122,059		155,896		131,077	
2022-2027 Household Growth	3.5%		2.7%		3.5%	
INCOME						
Average Household Income	\$84,967		\$82,916		\$84,625	
Median Household Income	\$59,826		\$58,648		\$59,368	
Per Capita Income	\$32,843		\$31,532		\$32,707	
HOUSEHOLD INCOME RANGES						
\$50,000 +	69,972	59.3%	88,881	58.6%	74,693	59.0%
\$75,000 +	47,530	40.3%	59,503	39.2%	50,520	39.9%
\$100,000 +	33,461	28.4%	40,893	26.9%	35,520	28.1%
\$150,000 +	13,753	11.7%	16,290	10.7%	14,603	11.5%
AGE						
Median Age	32.8		33.6		33.2	
EDUCATION / OCCUPATION						
Bachelor's Degree Plus	64,999	34.9%	76,583	31.0%	68,245	33.9%
White Collar	89,382	55.5%	110,029	54.2%	95,070	55.0%
RACE/ETHNICITY						
White	185,278	60.6%	241,093	60.1%	200,013	60.8%
Black/African American	27,886	9.1%	31,642	7.9%	28,582	8.7%
American Indian	3,223	1.1%	4,016	1.0%	3,377	1.0%
Asian	10,133	3.3%	10,470	2.6%	10,184	3.1%
Pacific Islander	243	0.1%	303	0.1%	255	0.1%
Other Race	79,151	25.9%	113,590	28.3%	86,431	26.3%
Hispanic or Latino	108,447	35.5%	160,067	39.9%	118,969	36.2%
Not Hispanic or Latino	197,466	64.5%	241,048	60.1%	209,873	63.8%
EMPLOYMENT / DAYTIME POPULATION	3 MILE		5 MILE		7 MILE	
Total Businesses	4,532		8,370		11,019	
Total Employees	49,749		94,776		131,324	
Daytime Population	104,498		221,198		276,569	

### TRADE AREA MAP



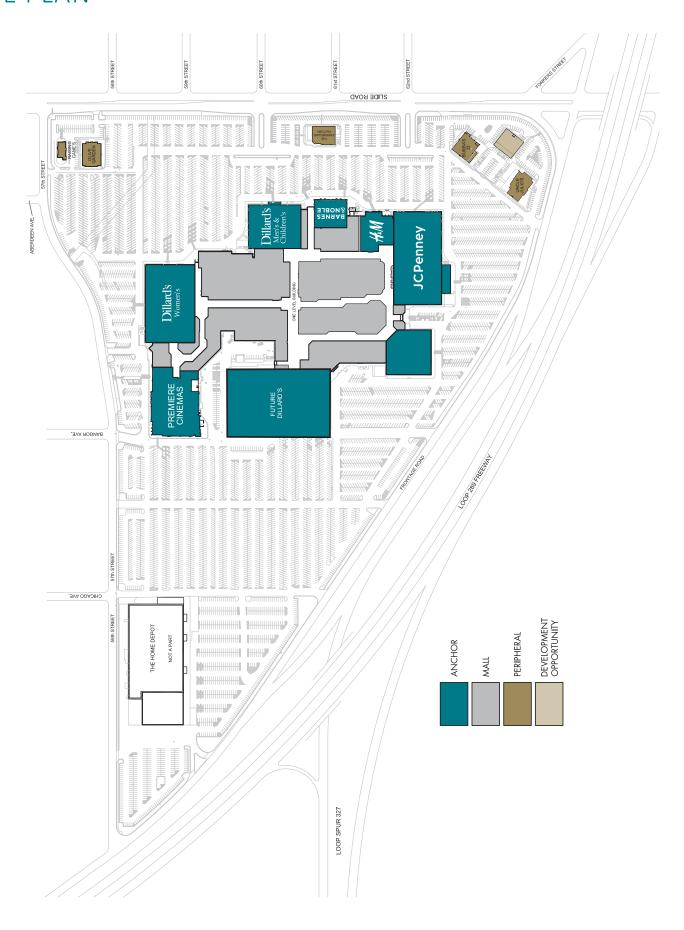
#### LEGEND

- \* SOUTH PLAINS MALL
- PRIMARY TRADE AREA
- SECONDARY TRADE AREA
- COMPETITIVE CENTERS





# SITE PLAN



#### MARKET FACT SHEET

LUBBOCK'S DRAW AREA ENCOMPASSES MORE THAN 40,000 SQUARE MILES AND 35 COUNTIES

#### **COLLEGE AND UNIVERSITY**

ENROLLMENT OF 55,500 FROM TEXAS TECH UNIVERSITY (40,528) SOUTH PLAINS COLLEGE (9,179) LUBBOCK CHRISTIAN (1,770) WAYLAND BAPTIST (4,489) 3.7 MILLION
BALES OF COTTON,
20%-30% OF THE U.S.
COTTON PRODUCTION,
IS PRODUCED
IN LUBBOCK AND
SURROUNDING AREAS

#### NAPA OF TEXAS

90% OF TEXAS' WINE GRAPES GROWN IN THE LUBBOCK AREA

LUBBOCK IS HOME TO 6
AWARD-WINNING WINERIES
INCLUDING INTERNATIONALLY
RECOGNIZED LLANO ESTACADO
WINERY AND JAMES BEARD AWARD
SEMIFINALIST MCPHERSON CELLARS

#### \$4.3 BILLION IN ECONOMIC IMPACT IS GENERATED BY TEXAS TECH UNIVERSITY

TEXAS TECH IS PART OF THE BIG 12 ATHLETIC CONFERENCE, RED RAIDERS FOOTBALL GAMES AVERAGE 57,000 ATTENDANCE

#### TEXAS TECH UNIVERSITY

TOP RANKED PROGRAMS: AGRICULTURAL ECONOMICS AND BUSINESS, HOSPITALITY MANAGEMENT, FAMILY SCIENCES

DIVERSE STUDENT POPULATION: PRIMARY OUT-OF-STATE STUDENTS FROM NEW MEXICO, CALIFORNIA AND COLORADO AND INTERNATIONALLY FROM CHINA, INDIA AND BANGLADESH

MORE THAN 225,000 ALUMNI ACROSS THE WORLD, 70+ CHAPTERS IN 29 STATES AND 2 COUNTRIES WITH NOTABLE ALUMNI INCLUDING EDWARD WHITACRE JR., FORMER CHAIRMAN AND CEO OF GM AND AT&T, AND 2-TIME SUPER BOWL MVP PATRICK MAHOMES

KNOWN AS THE "HUB CITY" TEXAS
TECH HEALTH SCIENCES CENTER
PROVIDES HEALTHCARE SERVICES
TO 131,000 SQUARE MILES AND A
POPULATION OF 3.1 MILLION FOR
THE WEST TEXAS REGION

3 SCHOOL DISTRICTS SERVING MORE THAN 43,000 STUDENTS

LUBBOCK'S ECONOMIC DEVELOPMENT ALLIANCE, VISIT LUBBOCK AND LUBBOCK SPORTS, REPORTS AN ANNUAL ESTIMATE OF 6.5 MILLION VISITORS WITH AN ESTIMATED ECONOMIC IMPACT OF \$144.7 MILLION GENERATING MORE THAN 160,000 ROOM NIGHTS

LUBBOCK'S POPULATION IS GROWING NEARLY DOUBLE THE U.S. RATE (6.1% VS 3.2%) AND IS THE 11TH MOST POPULATED CITY IN TEXAS

17,000 HEALTHCARE EMPLOYEES AND RELATED CONTRIBUTIONS PRODUCE \$735+ MILLION IMPACT TO THE AREA

YEARLY SALES

5.54% MAY 7.79% SEP JAN 7.23% JUN 7.78% 7.38% FEB 6.72% OCT JUL MAR 8.74% 8.28% NOV 8.14% APR 7.76% AUG 9.35% DEC 15.28%

# SOUTH PLAINS MALL Sb

# MAJOR RETAILERS INCLUDE:

DILLARD'S MEN'S & CHILDREN DILLARD'S WOMEN'S JCPENNEY

PREMIERE CINEMAS

BUBBA'S 33 Η&Μ

**BARNES & NOBLE** 

THE CHEESECAKE FACTORY

AMERICAN EAGLE RAISING CANES OLIVE GARDEN UNCLE JULIO'S

BUILD-A-BEAR CHICK-FIL-A

PINK

PANDORA

THE CHILDREN'S PLACE

ZALES

VICTORIA'S SECRET

