

ARROWHEAD TOWNE CENTER

GLENDALE, AZ

MARKET PROFILE 2020

MAJOR RETAILERS Apple, Bath & Body Works, Buckle, Coach, Dick's Sporting Goods, Dillard's, H&M, House of Hoops, JCPenney, Lego, Lush, M·A·C, Macy's, Sephora, Tilly's, Vans, Victoria's Secret RESTAURANTS & ENTERTAINMENT Chipotle, Chompie's, Fired Pie, Panera, Starbucks, AMC Theatres FOOD COURT 9 units

PROPERTY TYPE Super-regional | TOTAL SQUARE FEET 1,197,000 | BUILT / RENOVATED 1993 / 2015

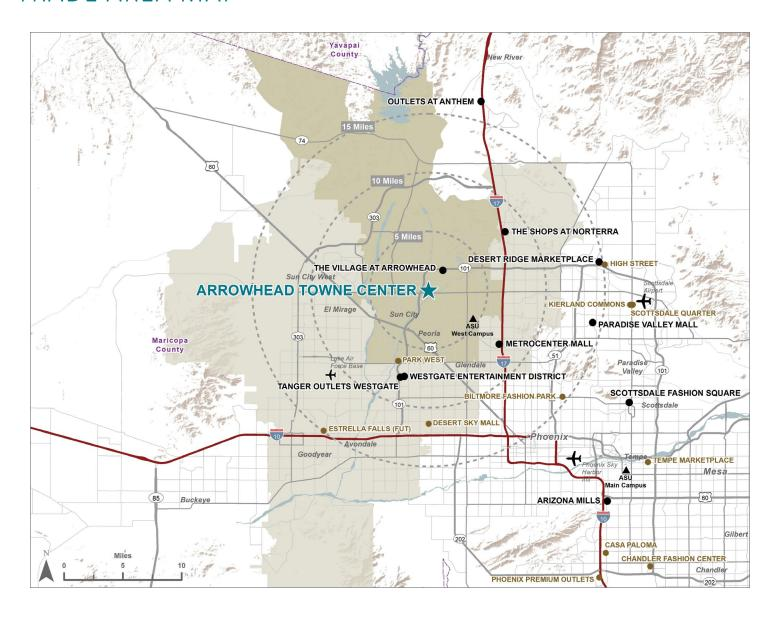
FOR MORE INFORMATION 602-953-6200 | Macerich.com



DEMOGRAPHIC SUMMARY


POPULATION	PRIMARY TRADE AREA 494,365		TOTAL TRADE AREA		PHOENIX-MESA-SCOTTSDALE, AZ [MSA] 4,885,176	
2019 Total Population						
2024 Total Population	527,815		1,701,177		5,298,576	
2019-2024 Population Growth	6.8%		7.8%		8.5%	
HOUSEHOLDS						
2019 Total Households	190,900		558,908		1,776,484	
2024 Total Households	202,871		600,059		1,923,505	
2019-2024 Household Growth	6.3%		7.4%		8.3%	
INCOME						
Average Household Income	\$85,139		\$78,324		\$87,428	
Median Household Income	\$64,842		\$59,066		\$62,609	
Per Capita Income	\$32,897		\$27,767		\$31,906	
HOUSEHOLD INCOME RANGES						
\$50,000 +	120,362	63.0%	331,429	59.3%	1,088,051	61.2%
\$75,000 +	83,829	43.9%	218,834	39.2%	754,683	42.5%
\$100,000 +	55,878	29.3%	138,784	24.8%	515,254	29.0%
\$150,000 +	22,952	12.0%	53,169	9.5%	231,960	13.1%
AGE						
Median Age	41.7		35.6		36.1	
EDUCATION / OCCUPATION						
Bachelor's Degree Plus	105,095	29.7%	266,441	25.6%	1,026,656	31.7%
White Collar	159,173	67.7%	437,500	60.4%	1,466,180	63.9%
RACE / ETHNICITY						
White	391,496	79.2%	1,072,530	68.0%	3,399,194	69.6%
Black	20,407	4.1%	96,766	6.1%	284,352	5.8%
American Indian	5,788	1.2%	24,999	1.6%	121,347	2.5%
Asian	21,440	4.3%	61,060	3.9%	200,101	4.1%
Pacific Islander	827	0.2%	3,135	0.2%	11,366	0.2%
Other Race	54,407	11.0%	319,377	20.2%	868,816	17.8%
Hispanic or Latino	95,361	19.3%	560,741	35.5%	1,542,371	31.6%
Not Hispanic or Latino	399,004	80.7%	1,017,125	64.5%	3,342,805	68.4%
EMPLOYMENT / DAYTIME POPULATION	1 MILE		3 MILE		5 MILE	
Total Businesses	969		3,781		7,459	
Total Employees	12,878		44,053		89,729	
Daytime Population	20,590		112,309		269,008	

TRADE AREA MAP



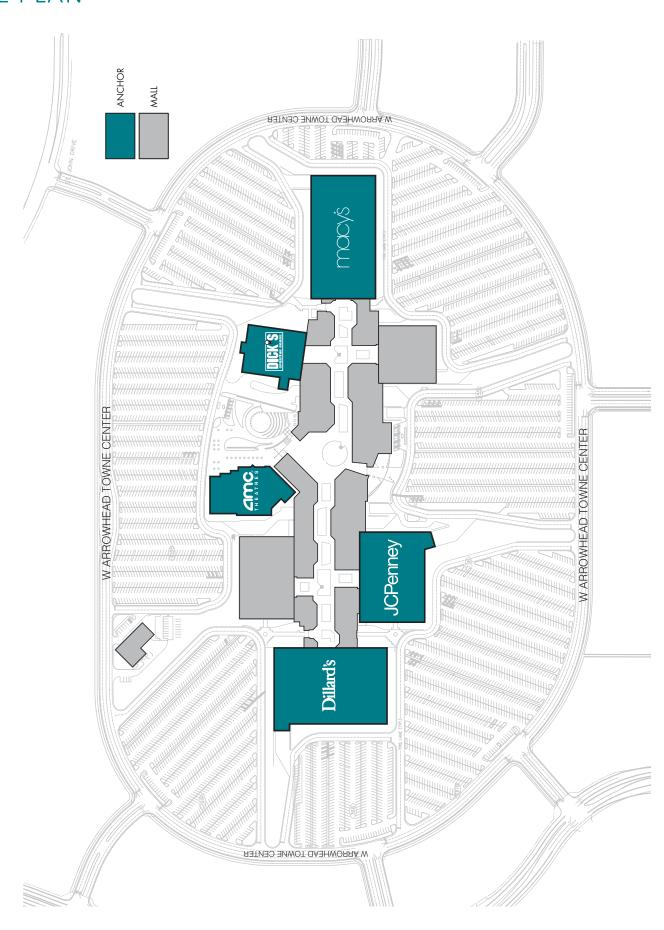
LEGEND

- * ARROWHEAD TOWNE CENTER
- PRIMARY TRADE AREA
- SECONDARY TRADE AREA
- COMPETITIVE CENTERS
- OTHER CENTERS





SITE PLAN



MARKET FACT SHEET

10.8 MILLION VISITORS EACH YEAR ALMOST TWICE AS MANY AS THE GRAND CANYON

TRADE AREA OF

1.5 MILLION

1/3 OF THE ENTIRE PHOENIX MSA

GLENDALE IS HOME
TO ARIZONA'S
NFL CARDINALS
AND NHL COYOTES
WITH FACILITIES HOSTING
GAMES AND EVENTS
DRAWING MILLIONS

ANNUALLY

13,000 K-12 STUDENTS

WITHIN A 5-MILE RADIUS

2 TOP-RANKED UNIVERSITIES,

ARIZONA STATE UNIVERSITY WEST AND MIDWESTERN UNIVERSITY WITH 7,000 STUDENTS IS KNOWN FOR HEALTHCARE, BUSINESS MANAGEMENT AND MARKETING

WEST VALLEY GROWTH:

TOP GOLF, ARROWHEAD BMW, ALOFT HOTEL, DESERT DIAMOND RESORT & CASINO AND HILTON GARDEN

AT 10%, NEARBY CITY OF SURPRISE HAS THE SECOND HIGHEST 5-YEAR POPULATION GROWTH IN MARICOPA COUNTY THE WEST VALLEY CURRENTLY HAS 13 HOTELS IN PLANNING AND DEVELOPMENT STAGES

OVER 6 MILLION SQUARE FEET OF MAJOR DISTRIBUTION CENTERS FOR BRANDS INCLUDING SUB-ZERO, AMAZON, MAXWELL TECHNOLOGIES, SNYDER'S OF HANOVER, PORT AUTHORITY, DICK'S SPORTING GOODS AND REI

TOP 10 TRADE AREA EMPLOYERS CONTRIBUTE NEARLY 35,000 JOBS TO THE WORKFORCE WITH REGIONAL AND NATIONAL HEADQUARTERS FOR AMEX, USAA, DISCOVER, HONEYWELL AND PETSMART

LUKE AIR FORCE BASE EMPLOYS 8,000 PEOPLE, BRINGS \$2.4 BILLION IN ECONOMIC IMPACT AND IS ONE OF THE WORLD'S LARGEST FIGHTER TRAINING BASES, TRAINING 75% OF THE WORLD'S F-35 PILOTS SPRING TRAINING HAS A \$644 MILLION ANNUAL ECONOMIC IMPACT: 9 OF 15 TEAMS LOCATED IN THE WEST VALLEY: DODGERS, MARINERS, PADRES, ROYALS, RANGERS, BREWERS, REDS, INDIANS AND WHITE SOX

ISM RACEWAY, FORMALLY PHOENIX INTERNATIONAL RACEWAY, HOST TO NASCAR AND INDYCAR RACES, HAS A YEARLY ECONOMIC IMPACT OF \$470 MILLION AND COMPLETED A \$178 MILLION RENOVATION IN 2017

YEARLY SALES

7.4% 7.9% SEP JAN MAY 7.4% 7.8% JUN 7.5% FEB 8.1% OCT 8.7% MAR JUL 8.8% NOV 8.5% APR 7.9% AUG 7.1% DEC 12.9%

